Q1 Are parks, recreation programs, trails and public open space in Adams Township important to you?



ANSWER CHOICES	RESPONSES	
Yes	99.28%	687
No	0.72%	5
TOTAL		692

Q2 Do you believe that having quality parks, recreation programs, trails, and preserved open space:



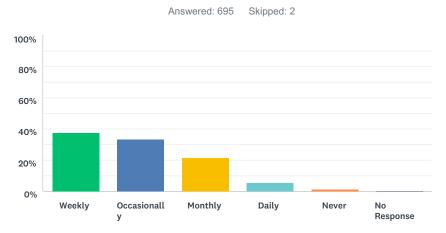
ANSWER CHOICES	RESPONSES	
Increases your property value	92.04%	636
Has no effect on your property value	7.96%	55
Decreases your property value	0.00%	0
TOTAL		691

Q3 Are you satisfied with the existing facilities at Adams Township Community Park ?



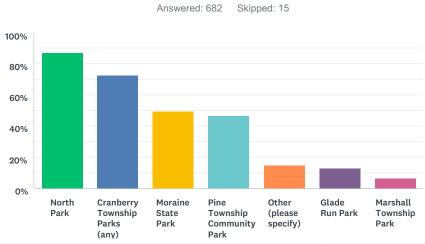
ANSWER CHOICES	RESPONSES	
Neither satisfied nor dissatisfied	37.34%	258
Satisfied	23.44%	162
If dissatisfied please tell us why	21.85%	151
Dissatisfied	17.37%	120
TOTAL		691

Q4 How often do you use the Adams Township Community Park?



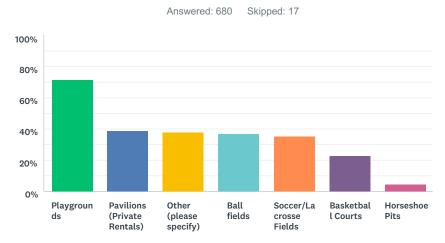
ANSWER CHOICES	RESPONSES	
Weekly	37.27%	259
Occasionally	33.53%	233
Monthly	21.58%	150
Daily	5.61%	39
Never	1.73%	12
No Response	0.29%	2
TOTAL		695

Q5 What nearby parks do you visit each year? Check all that you visit



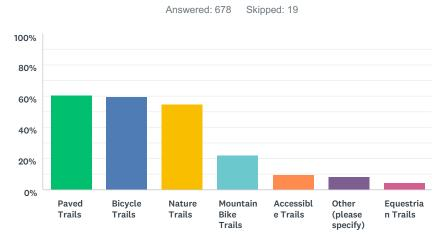
ANSWER CHOICES	RESPONSES	
North Park	87.10%	594
Cranberry Township Parks (any)	72.43%	494
Moraine State Park	49.71%	339
Pine Township Community Park	46.48%	317
Other (please specify)	15.10%	103
Glade Run Park	13.05%	89
Marshall Township Park	6.60%	45
Total Respondents: 682		

Q6 What existing facilities do those in your household use?



ANSWER CHOICES	RESPONSES	
Playgrounds	71.32%	485
Pavilions (Private Rentals)	38.97%	265
Other (please specify)	37.94%	258
Ball fields	37.21%	253
Soccer/Lacrosse Fields	35.29%	240
Basketball Courts	22.94%	156
Horseshoe Pits	4.26%	29
Total Respondents: 680		

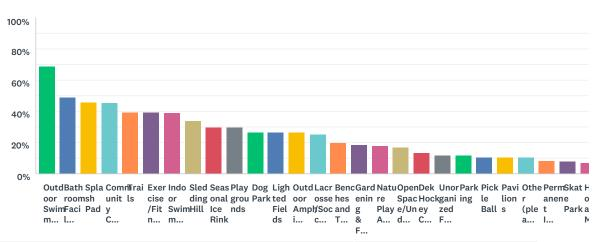
Q7 What additional types of trails would you like to see developed in Adams Township?



ANSWER CHOICES	RESPONSES	
Paved Trails	60.47%	410
Bicycle Trails	59.29%	402
Nature Trails	54.87%	372
Mountain Bike Trails	22.12%	150
Accessible Trails	9.73%	66
Other (please specify)	8.55%	58
Equestrian Trails	4.28%	29
Total Respondents: 678		

Q8 What improvements would you like to see in Adams Township Community Park?





ANSWER CHOICES	RESPONSES	
Outdoor Swimming Pool	69.11%	481
Bathroom Facilities	49.14%	342
Splash Pad	45.98%	320
Community Center	45.69%	318
Trails	39.37%	274
Exercise/Fitness Facility	39.37%	274
Indoor Swimming Pool	38.79%	270
Sledding Hill	33.91%	236
Seasonal Ice Rink	30.17%	210
Playgrounds	29.89%	208
Dog Park	26.72%	186
Lighted Fields	26.58%	185
Outdoor Amphitheater	26.29%	183
Lacrosse/Soccer Fields	25.57%	178
Benches and Tables	20.11%	140
Gardening & Flowers	18.68%	130
Nature Play Area	17.82%	124
Open Space/Undeveolped Green Space	16.81%	117
Dek Hockey Court	13.65%	95
Unorganized Fields for Pick Up Games	12.07%	84
Parking	11.78%	82
Pickle Ball	10.49%	73
Pavilions	10.49%	73
Other (please specify)	10.49%	73
Permanent Ice Rink	8.48%	59
Skate Park	7.76%	54

Adams Township Community Park Master Site Plan Update

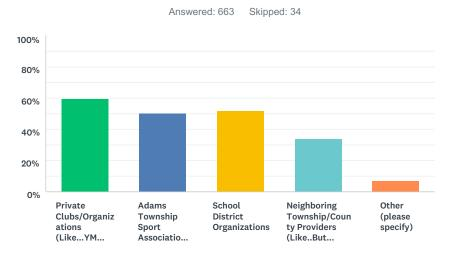
Historical Markers and Education Areas	6.75%	47
Banquet Hall	6.32%	44
Signage	4.17%	29
Total Respondents: 696		

Q9 Does any member of your family participate in organized sports?



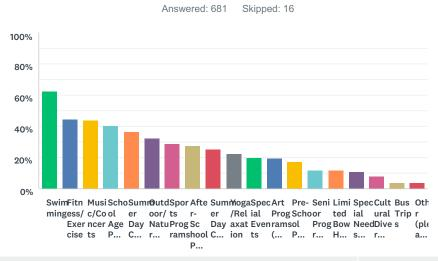
ANSWER CHOICES	RESPONSES	
Yes	69.80%	483
No	30.20%	209
TOTAL		692

Q10 What recreation program providers do you or members of your household use in the Adams Township Area?



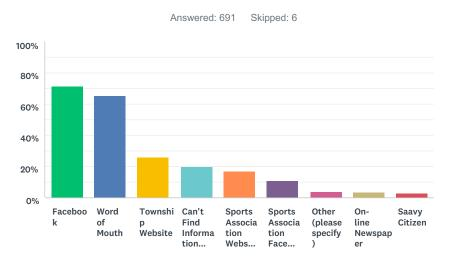
ANSWER CHOICES	RESPONSES	;
Private Clubs/Organizations (LikeYMCA, Fitness Center, Private Sports Teams etc)	59.73%	396
Adams Township Sport Associations (LikeMars Youth Baseball etc)	50.38%	334
School District Organizations	51.89%	344
Neighboring Township/County Providers (LikeButler County, Cranberry Township etc)	34.09%	226
Other (please specify)	6.79%	45
Total Respondents: 663		

Q11 Please check the top areas in which you feel more programs are needed in Adams Township:



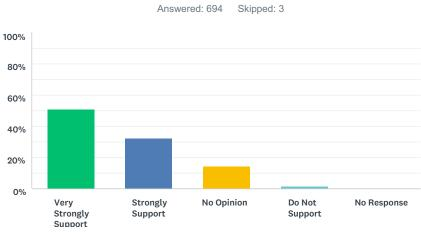
Swimming 62.26% 424 Fitness/Exercise 44.49% 303 Music/Concerts 44.05% 300 School Age Programs 40.68% 277 Summer Day Camps 36.27% 247 Outdoor/Nature Activities 32.31% 220 Sports Programs 29.07% 198 After-School Programs 27.46% 187 Summer Day Camps 25.26% 172 Yoga/Relaxation 22.32% 152 Special Events 20.12% 137 Art Programs (Preforming and/or Design) 19.53% 133 Pre-School Programs 17.47% 119 Senior Programs 12.19% 83 Limited Bow Hunting 12.19% 83 Special Needs Programs 11.16% 76 Cultural Diversity Programs 8.22% 56 Bus Trips 3.96% 27 Other (please specify) 3.96% 27 Total Respondents: 681 ************************************	ANSWER CHOICES	RESPONSES	
Music/Concerts 44.05% 300 School Age Programs 40.68% 277 Summer Day Camps 36.27% 247 Outdoor/Nature Activities 32.31% 220 Sports Programs 29.07% 198 After-School Programs 27.46% 187 Summer Day Camps 25.26% 172 Yoga/Relaxation 23.32% 152 Special Events 20.12% 137 Art Programs (Preforming and/or Design) 19.53% 133 Pre-School Programs 17.47% 119 Senior Programs 12.19% 83 Limited Bow Hunting 12.19% 83 Special Needs Programs 11.16% 76 Cultural Diversity Programs 8.22% 56 Bus Trips 3.96% 27 Other (please specify) 3.96% 27	Swimming	62.26%	424
School Age Programs 40.68% 277 Summer Day Camps 36.27% 247 Outdoor/Nature Activities 32.31% 220 Sports Programs 29.07% 198 After-School Programs 27.46% 187 Summer Day Camps 25.26% 172 Yoga/Relaxation 22.32% 152 Special Events 20.12% 137 Art Programs (Preforming and/or Design) 19.53% 133 Pre-School Programs 17.47% 119 Senior Programs 12.19% 83 Limited Bow Hunting 12.19% 83 Special Needs Programs 11.16% 76 Cultural Diversity Programs 8.22% 56 Bus Trips 3.96% 27 Other (please specify) 3.96% 27	Fitness/Exercise	44.49%	303
Summer Day Camps 36.27% 247 Outdoor/Nature Activities 32.31% 220 Sports Programs 29.07% 198 After-School Programs 27.46% 187 Summer Day Camps 25.26% 172 Yoga/Relaxation 22.32% 152 Special Events 20.12% 137 Art Programs (Preforming and/or Design) 19.53% 133 Pre-School Programs 17.47% 119 Senior Programs 12.19% 83 Limited Bow Hunting 12.19% 83 Special Needs Programs 11.16% 76 Cultural Diversity Programs 8.22% 56 Bus Trips 3.96% 27 Other (please specify) 3.96% 27	Music/Concerts	44.05%	300
Outdoor/Nature Activities 32.31% 220 Sports Programs 29.07% 198 After-School Programs 27.46% 187 Summer Day Camps 25.26% 172 Yoga/Relaxation 22.32% 152 Special Events 20.12% 137 Art Programs (Preforming and/or Design) 19.53% 133 Pre-School Programs 17.47% 119 Senior Programs 12.19% 83 Limited Bow Hunting 12.19% 83 Special Needs Programs 11.16% 76 Cultural Diversity Programs 8.22% 56 Bus Trips 3.96% 27 Other (please specify) 3.96% 27	School Age Programs	40.68%	277
Sports Programs 29.07% 198 After-School Programs 27.46% 187 Summer Day Camps 25.26% 172 Yoga/Relaxation 22.32% 152 Special Events 20.12% 137 Art Programs (Preforming and/or Design) 19.53% 133 Pre-School Programs 17.47% 119 Senior Programs 12.19% 83 Limited Bow Hunting 12.19% 83 Special Needs Programs 11.16% 76 Cultural Diversity Programs 8.22% 56 Bus Trips 3.96% 27 Other (please specify) 3.96% 27	Summer Day Camps	36.27%	247
After-School Programs 27.46% 187 Summer Day Camps 25.26% 172 Yoga/Relaxation 22.32% 152 Special Events 20.12% 137 Art Programs (Preforming and/or Design) 19.53% 133 Pre-School Programs 17.47% 119 Senior Programs 12.19% 83 Limited Bow Hunting 12.19% 83 Special Needs Programs 11.16% 76 Cultural Diversity Programs 8.22% 56 Bus Trips 3.96% 27 Other (please specify) 3.96% 27	Outdoor/Nature Activities	32.31%	220
Summer Day Camps 25.26% 172 Yoga/Relaxation 22.32% 152 Special Events 20.12% 137 Art Programs (Preforming and/or Design) 19.53% 133 Pre-School Programs 17.47% 119 Senior Programs 12.19% 83 Limited Bow Hunting 12.19% 83 Special Needs Programs 11.16% 76 Cultural Diversity Programs 8.22% 56 Bus Trips 3.96% 27 Other (please specify) 3.96% 27	Sports Programs	29.07%	198
Yoga/Relaxation 22.32% 152 Special Events 20.12% 137 Art Programs (Preforming and/or Design) 19.53% 133 Pre-School Programs 17.47% 119 Senior Programs 12.19% 83 Limited Bow Hunting 12.19% 83 Special Needs Programs 11.16% 76 Cultural Diversity Programs 8.22% 56 Bus Trips 3.96% 27 Other (please specify) 3.96% 27	After-School Programs	27.46%	187
Special Events 20.12% 137 Art Programs (Preforming and/or Design) 19.53% 133 Pre-School Programs 17.47% 119 Senior Programs 12.19% 83 Limited Bow Hunting 12.19% 83 Special Needs Programs 11.16% 76 Cultural Diversity Programs 8.22% 56 Bus Trips 3.96% 27 Other (please specify) 3.96% 27	Summer Day Camps	25.26%	172
Art Programs (Preforming and/or Design) 19.53% 133 Pre-School Programs 17.47% 119 Senior Programs 12.19% 83 Limited Bow Hunting 12.19% 83 Special Needs Programs 11.16% 76 Cultural Diversity Programs 8.22% 56 Bus Trips 3.96% 27 Other (please specify) 3.96% 27	Yoga/Relaxation	22.32%	152
Art Trigganis (Techning and Design) Pre-School Programs 17.47% 119 Senior Programs 12.19% 83 Limited Bow Hunting 12.19% 83 Special Needs Programs 11.16% 76 Cultural Diversity Programs 8.22% 56 Bus Trips 3.96% 27 Other (please specify) 3.96% 27	Special Events	20.12%	137
Senior Programs 12.19% 83 Limited Bow Hunting 12.19% 83 Special Needs Programs 11.16% 76 Cultural Diversity Programs 8.22% 56 Bus Trips 3.96% 27 Other (please specify) 3.96% 27	Art Programs (Preforming and/or Design)	19.53%	133
Limited Bow Hunting 12.19% 83 Special Needs Programs 11.16% 76 Cultural Diversity Programs 8.22% 56 Bus Trips 3.96% 27 Other (please specify) 3.96% 27	Pre-School Programs	17.47%	119
Special Needs Programs 11.16% 76 Cultural Diversity Programs 8.22% 56 Bus Trips 3.96% 27 Other (please specify) 3.96% 27	Senior Programs	12.19%	83
Cultural Diversity Programs 8.22% 56 Bus Trips 3.96% 27 Other (please specify) 3.96% 27	Limited Bow Hunting	12.19%	83
Bus Trips 3.96% 27 Other (please specify) 3.96% 27	Special Needs Programs	11.16%	76
Other (please specify) 3.96% 27	Cultural Diversity Programs	8.22%	56
Cuter (please specify)	Bus Trips	3.96%	27
Total Respondents: 681	Other (please specify)	3.96%	27
	Total Respondents: 681		

Q12 How do you find information about recreation activities, sports leagues and special events in Adams Township?



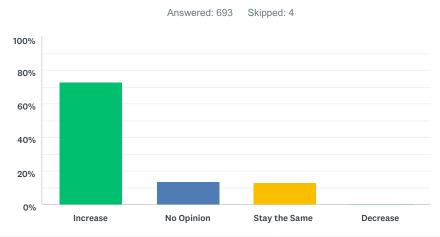
ANSWER CHOICES	RESPONSES	
Facebook	71.64%	495
Word of Mouth	65.27%	451
Township Website	25.76%	178
Can't Find Information Easily	19.83%	137
Sports Association Website	16.79%	116
Sports Association Facebook	11.14%	77
Other (please specify)	4.05%	28
On-line Newspaper	3.33%	23
Saavy Citizen	2.89%	20
Total Respondents: 691		

Q13 Do you feel a system of trails, greenways and open space throughout the Township is needed?



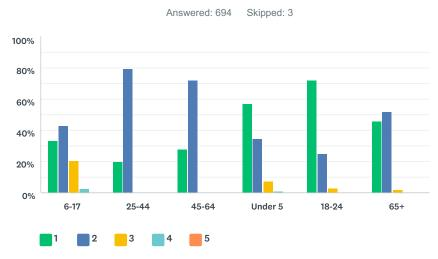
ANSWER CHOICES	RESPONSES	
Very Strongly Support	51.15%	355
Strongly Support	32.28%	224
No Opinion	14.27%	99
Do Not Support	1.73%	12
No Response	0.58%	4
TOTAL		694

Q14 Do you believe that funding for Adams Township park, recreation programs and open space should:



ANSWER CHOICES	RESPONSES	
Increase	73.02%	506
No Opinion	13.71%	95
Stay the Same	12.84%	89
Decrease	0.43%	3
TOTAL		693

Q15 Please mark the number of people in each age group that lives in your household.



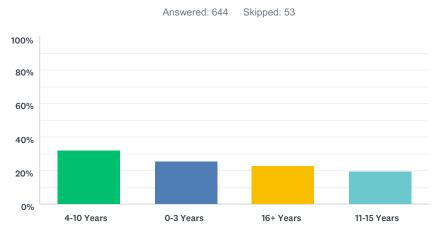
	1	2	3	4	5	TOTAL	WEIGHTED AVERAGE	
6-17	33.56% 147	43.15% 189	20.55% 90	2.28% 10	0.46%	438		1.93
25-44	19.86%	79.45%	0.68%	0.00%	0.00%	100		1.00
	87	348	3	0	0	438		1.81
45-64	27.78%	71.90%	0.33%	0.00%	0.00%			
	85	220	1	0	0	306		1.73
Under 5	56.96%	34.60%	7.59%	0.84%	0.00%			
	135	82	18	2	0	237		1.52
18-24	71.96%	25.23%	2.80%	0.00%	0.00%			
	77	27	3	0	0	107		1.31
65+	45.83%	52.08%	2.08%	0.00%	0.00%			
	22	25	1	0	0	48		1.56

Q16 Are you a resident of Adams Township?



ANSWER CHOICES	RESPONSES	
Yes , please answer question 18	84.29%	585
No, thank you for completing the survey	12.10%	84
Other (please specify)	3.60%	25
TOTAL		694

Q17 How long have you lived in Adams Township?



ANSWER CHOICES	RESPONSES	
4-10 Years	32.30%	208
0-3 Years	25.47%	164
16+ Years	22.67%	146
11-15 Years	19.57%	126
TOTAL		644

Adams Township Community Park Master Site Plan Update

Q18 Are there any other comments you would like to share?

Answered: 311 Skipped: 386